The goal of Master Planning is to develop comprehensive, equitable, integrated and visionary high school campus master plans with authentic school community engagement.



MADISON HIGH SCHOOL MASTER PLAN

Portland Public Schools | Opsis Architecture + Dao

AGENDA

Review Previous Workshops

Review Outcomes of MPC 01

Understanding the Program

Visual Program Relationships - Education Vision

Interactive Vision Work Session

Build a School Express Vision from MPC 02 Report Back Rank Options

Public Comment

Next Steps

Programming Interviews

Next Generation Schools Symposium - April 09

Educators Workshop 02 - April 11

Tours

Public Outreach



"Describe the Madison community and what makes it special to you"





Building Tour

Vision Work Session




EDIT TEXT





DIVERSE COMMITTED COMMUNITY GRITTY/URBAN RESILIENT CREATIVE INCLUSIVE POTENTIAL WELCOMING OVERLOOKED EMPONERING RESOURCEFUL HIDDEN GEM



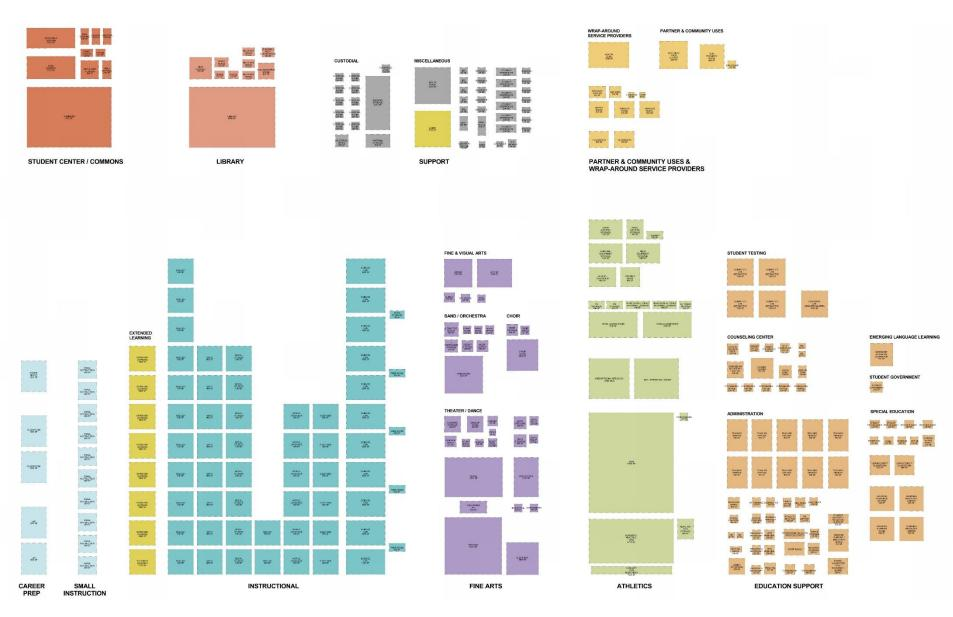






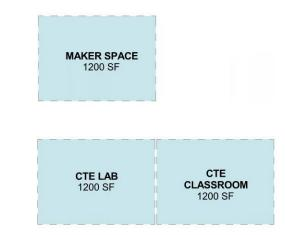



VISUAL PROGRAM



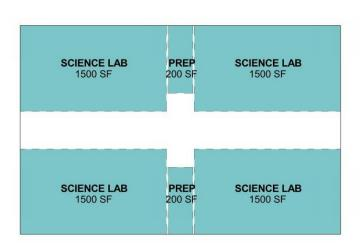


CLASSROOMS

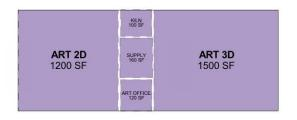




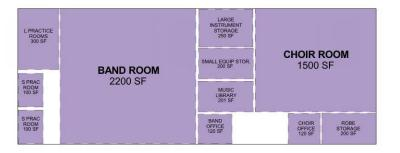




LEARNING ENVIRONMENTS





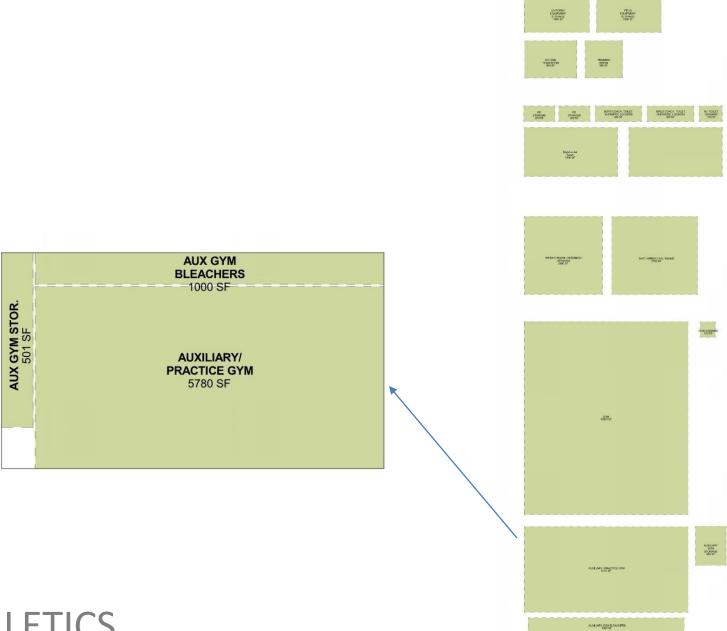




SCENE CONST / PRODUCTION 1100 SF

CONTROL ROOM 200 SF CONCESSIONS 100 SF BOX OFFICE 100 SF **THEATER** 4831 SF **ORCHESTRA PIT** 500 SF STAGE 3500 SF

FINE AND PERFORMING ARTS



ATHLETICS

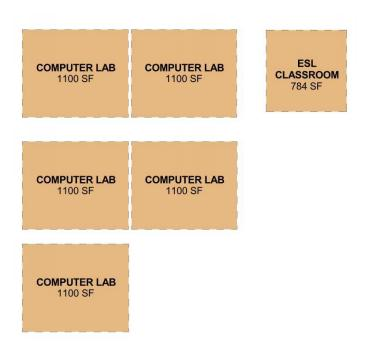
ATHLETICS

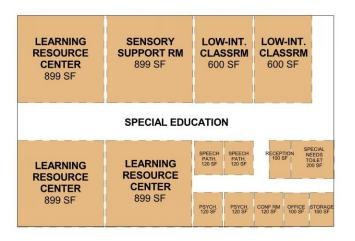


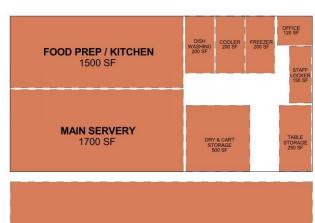




ED SUPPORT - ADMINISTRATION



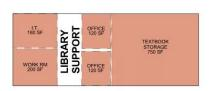










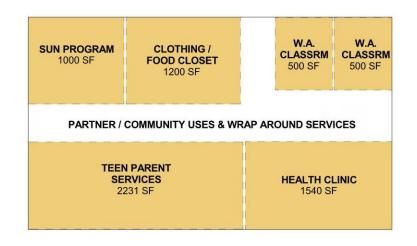
COMMONS











PARTNER AND COMMUNITY SPACES

PPS EDUCATIONAL SPECIFICATIONS

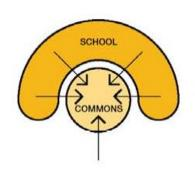
PPS Comprehensive High School(s) Area Program

MMARY		
erred to required: Optional: not required or applied to total of required	REQUIRED	PREFERRED / OPTIONAL
A 1,8	Quantity	Quantity S.F. Room S.F. Total
MPREHENSIVE HIGH SCHOOL PROGRAM - TEACHING STATIONS		
General Education (Gen-Ed) Classrooms	41	48,18
Science Labs	11	16,50
Fine & Performing Arts (Drama, Theater)	4	21,35
Career Preparation/CTE 3	3	6,00
Athletics (incudes area for P.E. instruction)	3	35,58
Education Support 4 (SPED, ELL)	2	67,40
Smaller Instructional Spaces	10	5,00
Sub-Total Required Teaching Stations	74	200,01
Community Partners 5		1,20
Wrap-Around Service Providers 5		4,70
Sub-Total		5,90
SUB-TOTAL COMPREHENSIVE HIGH SCHOOL REQUIRED AREA		205,91
Net to Gross Ratio of 36% ⁶		74,12
TOTAL COMPREHENSIVE HIGH SCHOOL REQUIRED		280,03

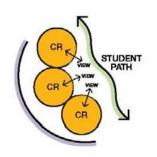
Notes:

- Area program for 1,700 student enrollment. Required program refers to the education program needed to meet graduation requirements. The area program includes spaces to accommodate course offerings reflected in credit hours typically taken by students
- 2 Areas identified in Area Program are more readily achieved in new construction; it is expected the area of rooms and spaces in existing buildings will vary from those of the area program to accommodate the floor plates and other structural limitations of existing buildings
- ³ Each Comprehensive High School will contain a minimum of 6,000 SF for career preparation/CTE/Maker Space
- 4 Includes Teacher Workrooms @ 10 teacher offices per workroom
- 5 Assumptions based upon current average area of partners/providers in high schools
- 6 Gross area includes walls, corridors and circulation areas; 36% net to gross for new construction; ratio for modernization projects will vary depending on extent of work

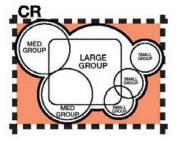
PPS HIGH SCHOOL PLANNING PRINCIPLES



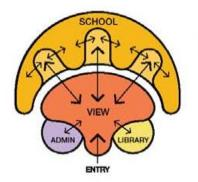
School "Heart"



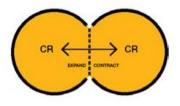
Transparent



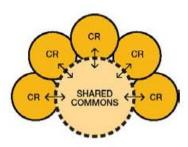
Variety



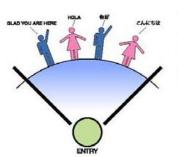
Viewable



Flexible / Agile



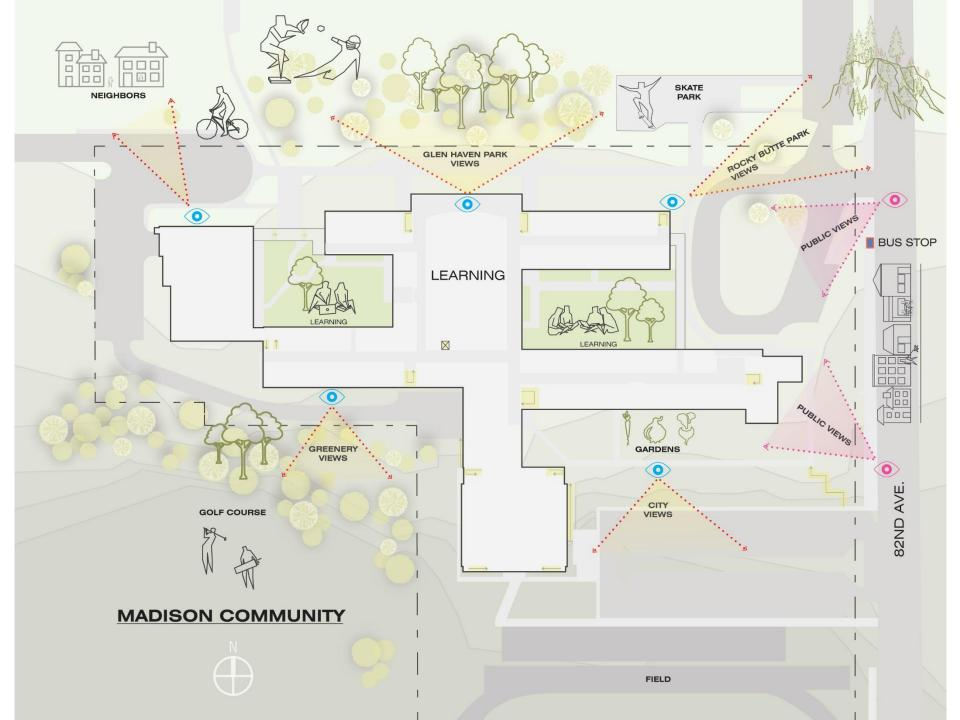
Learning Suite

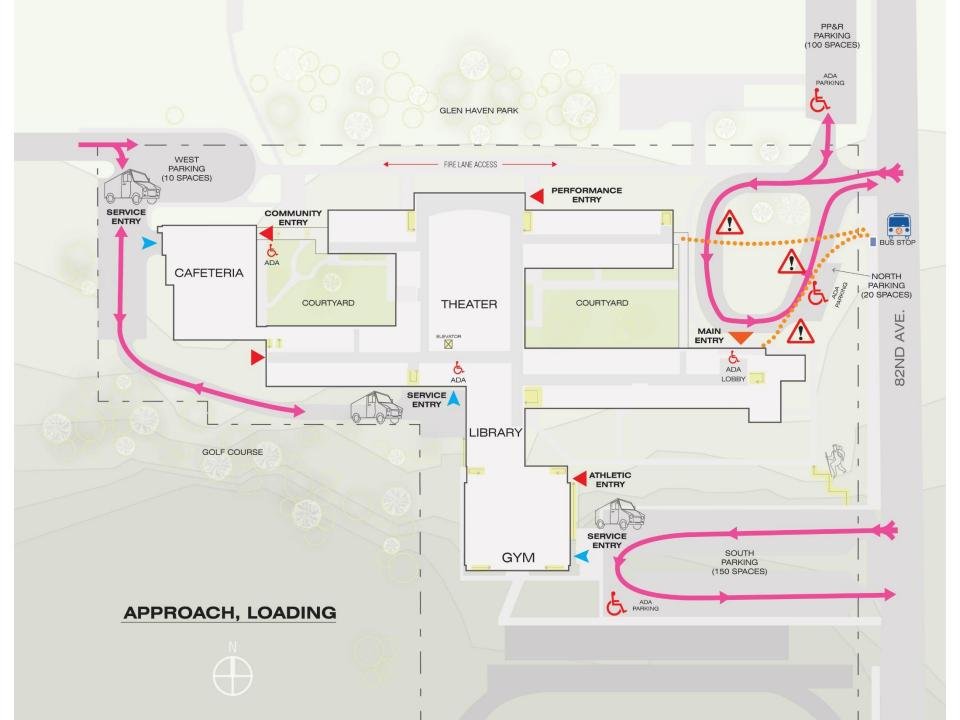


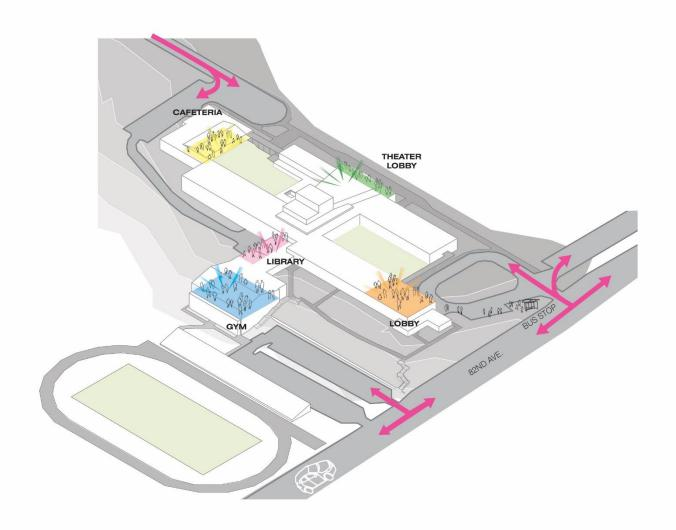
Entry

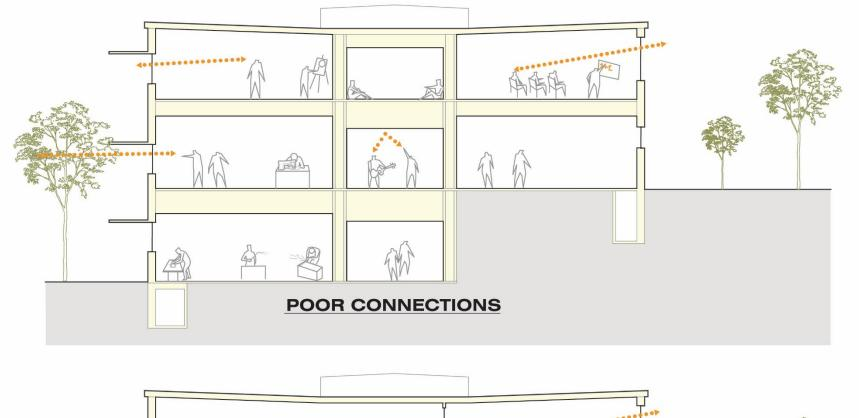
EXISTING BUILDING ANALYSIS

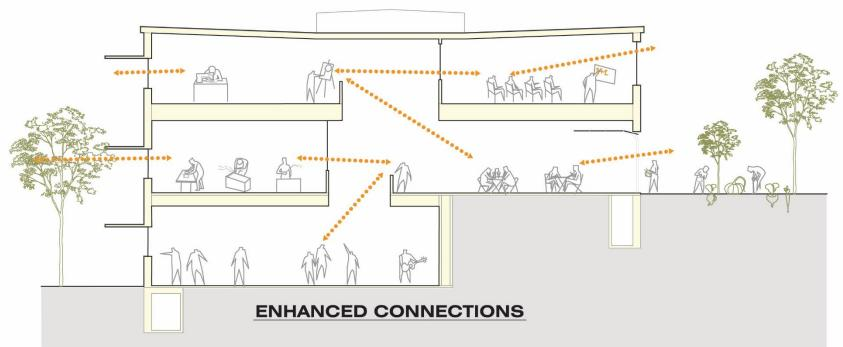


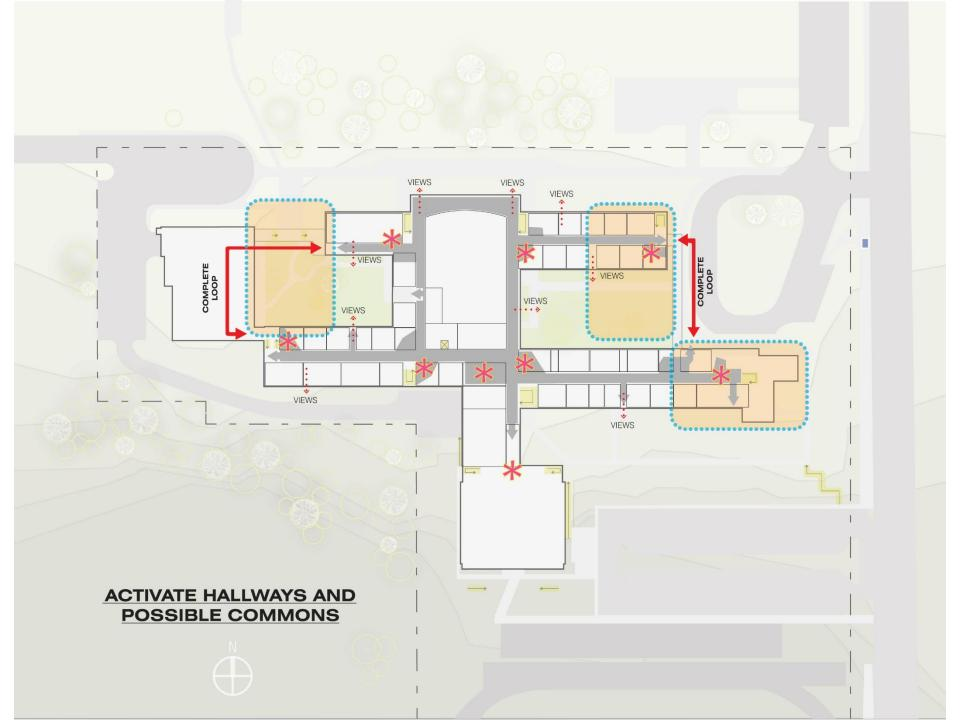












BUILDING ASSESSMENT

Department

GROSS

SUPPORT



BASEMENT 1

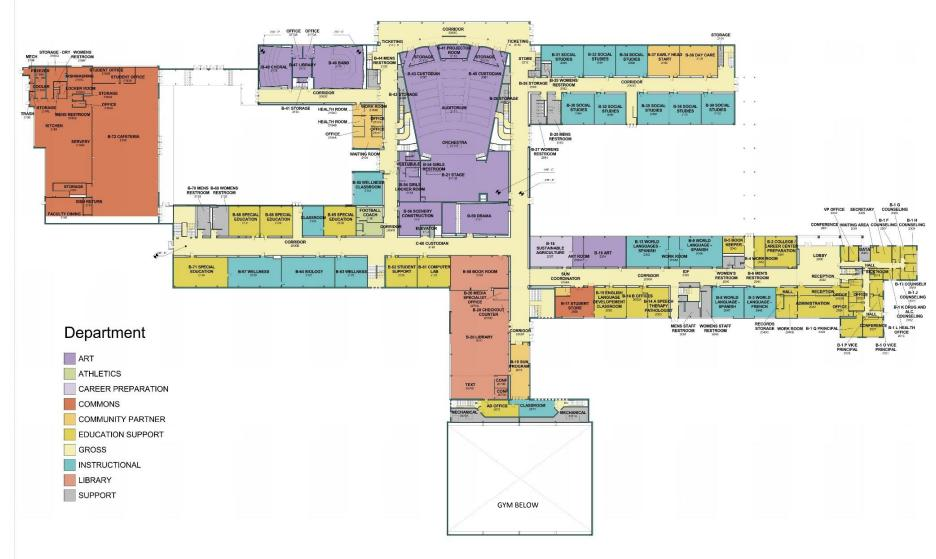
BASEMENT 2

BUILDING ASSESSMENT Department AR MEYS RESTROOM STOTAGE ART ATHLETICS CAREER PREPARATION EDUCATION SUPPORT GROSS SUPPORT

STORAGE STORAGE

LOWER LEVEL

PROGRAM ASSESSMENT



MAIN FLOOR LEVEL

PROGRAM ASSESSMENT

